KOBELCO

KOBEL

sk100MSR



Bucket capacity:
 0.22-0.28 m³

Engine power:
 53.7 kW/2,100 min⁻¹

Operating weight:

9,280 kg (Triple grouser shoes)





Performance Design

With the release of the SK100MSR, KOBELCO has completely harmonised the values of PERFORMANCE and DESIGN. The SK100MSR delivers greater efficiency and productivity with increased power and speed, along with uncompromising operator comfort and machine operability.

In the pursuit of producing unique and unbeatable machines that provide comfort and productivity without equal, KOBELCO continues to rise to the challenge.

THE ULTIMATE IN SLEEK AND STYLISH DESIGN

True ergonomic functionality combined with modern design has resulted in a cabin interior that is sleek and comfortable, built for simplicity and operator comfort.

Jog dial

The jog dial integrates multiple functions to allow for simple navigation of machine information screens, even while wearing gloves.

LED backlights

LED backlighting on switches and dials provides a bright, clear view of controls, even in the dark, while delivering a premium look and feel.





UNFORGETTABLE COMFORT

• Air suspension seat

A GRAMMER* seat is installed as standard equipment, which achieves excellent shock absorption and superior ride comfort.

*GRAMMER is trademark of GRAMMER AG. registered in Germany and other countries.

2 Optimal air conditioning vent placement

Air conditioning vents are optimally placed around the cabin with air flow directed toward the operator's neck and back, providing more comfortable operation.

G Ergonomic and low-effort pilot control

levers

Pilot control levers are mounted on adjustable consoles, with an ergonomic design that allows movement without twisting, reducing operator fatigue.



4 LED door light

The LED interior light automatically turns on when the door is opened or when the ignition is set to OFF. This ensures easy entry and exit at nighttime.





6




A WIDER VIEW BRINGS A WIDER RANGE OF USE

10-inch colour monitor - the largest in the industry

The easy-to-operate menu screen facilitates easy reading and navigation. Images from the built-in cameras can be checked on the large screen, which helps to improve safety. In addition, each icon is easily recognisable. A password is required when starting the engine for greater security.



The right camera and rear camera (right side view mode)



The right camera and rear camera (straight view mode)





The eagle-eye view (option)

Safety on full display

Images from the right camera and rear camera are displayed together on the large colour monitor. The right camera view can be selected between the straight view mode and right side view mode. In addition, the bird's-eye view mode can also be selected. As an optional setting, the eagle eye view mode can also be selected.





The right camera and rear camera (straight view mode)

Screen display linked with the jog dial operation

The jog dial provides simple and intuitive control of all display screens. Turn the jog dial to the right or left to select an item and press the dial to confirm the selection.

THE NEXT LEVEL OF PERFORMANCE

SK TO DIAST

Our high-power engine complies with Tier IV emission regulations

Compared to previous models, the engine output is significantly increased, which shortens the digging cycle time substantially. It attains high performances without reducing the speed even when heavy a load is applied or when travelling on a slope.



Model: YANMAR 4TNV98CT

Engine output

Increased by 27.9% (Compared to the SK85MSR-3E model)

>>> Digging cycle time Shortened by

Shortened by 15%

(Compared to the SK85MSR-3E model)

Loaded boom lifting speed Increased by 38% (Compared to the SK85MSR-3E model) Arm digging speed Increased by 37% (Compared to the SK85MSR-3E model) NIGONSN CT



KOBELCO

ð

GREATER MULTI-FUNCTION CAPABILITIES

KOBELCO

Attachment mode

The flow-rate modes of the bucket, breaker, nibbler, and rotating grapple are set before delivery, which allows you to start operating immediately. Mode settings for other attachments, such as the tilt rotator, can easily be added or changed.



I

CONVENIENT AND SENSIBLE EQUIPMENT



Console mount The console-integrated seat allows for comfortable operation.



Wiper adjustment function In addition to the intermittent wiper mode and continuous wiper mode, the one-time wiper mode was added.




USB port/12 V power outlet



Smartphone holder You can use the holder with your smartphone connected to the USB port.



AM/FM Bluetooth[®] (hands-free) radio *"Bluetooth[®]" is a registered trademark of the Bluetooth SIG Inc.



The openable guard allows for easy maintenance.



Increased clearance between the upper body and the shoes



Built-in rear camera/right camera



Engine oil drain cock



Remote control fuel drain cock



Counterweights + Additional Weights



Excavator Remote Monitoring System



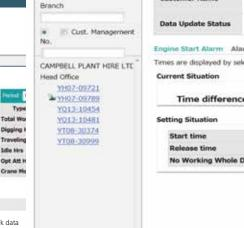
Direct Access to Operational Status

Location Data

•Accurate location data can be obtained even from sites where communications are difficult.



5 00ay 2015 Of N19 23 56



Latest location

13

Location records

Work data

TOP > List > Engine Start Alarm : YH07-09789

Customer Nan

Aachine List

Operating Hours

• A comparison of operating times of machines at multiple locations shows which locations are busier and more profitable.

• Operating hours on site can be accurately recorded, for running time calculations needed for rental machines, etc.



Daily report

Maintenance Data and Warning Alerts

Machine Maintenance Data

Provides maintenance status of separate machines operating at multiple sites.
Maintenance data is also relayed to KOBELCO service personnel, for more efficient planning of periodic servicing.

Fuel Consumption Data • Data on fuel consumption and idling times can be

used to indicate improvements in fuel consumption.

Working Hrs

2:06

0:00

169:19

171:25

Total Fuel

mption

24.5 L

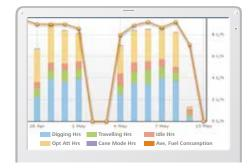
0.0 L

1489.7 L

1514.2 L

Graph of Work Content

• The graph shows how working hours are divided among different operating categories, including digging, idling, travelling and optional operations.



Work status

Fuel consumption

Serial No.

YH07-09721

¥H07-09789

0.38/0.35

0.38/0.35 YQ13-10454

0.8/0.7 YQ13-10481

0.8/0.7

YT08-30374

Hour

Meter

734 Hr

73.Hr

960 Hr

549 Hr

Engine Oil

434

429

58

498

Work mode

H mode

S mode

E mode

TOTAL

Warning Alerts

• This system gives an alert if an anomaly is sensed, preventing damage that could result in machine downtime.

Maintenance

Model

SK135SRLC-

3/5K1405RL

SK135SRLC-

3/SK1405RL

SK210LC-9

SK210LC-9

SK75SR-

Alarm Information Can Be Received through E-mail

•Alarm information or maintenance notice can be received through e-mail, using a computer or cell phone.



Daily/Monthly Reports

• Operational data downloaded onto a computer helps in formulating daily and monthly reports.

Alarm messages can be received on mobile device.

Security System

Engine Start Alarm

• The system can be set up with an alarm if the machine is operated outside designated time.

	—
Setting Condition	
Setting Condition Chan	ge
Start time 20 💌 : 00	
Release time 07 💌 :	00 *
No Working Whole Day	8
Mon Tue Wed Thu Fri Sa	it Sun
	10

Area Alarm

• It can be set up with an alarm if the machine is moved out of its designated area to another location.

· Around the current (Ia	test) location	1[Km
C Input Latitude and Lon	gitude	
Latitude1		
Longitude1		
Latitude2		
Longitude2		
Мар	Clear	
Release		

Engine start alarm outside prescribed work time

Alarm for outside of reset area

Specifications

Engine

Model	YANMAR 4TNV98CT		
Туре	Four-stroke, liquid-cooled, direct injection diesel, turbo charged, Tier IV certified		
No. of cylinders	4		
Bore and stroke	98 mm x 110 mm		
Displacement	3.318 L		
Rated power output	51.5 kW/2,100 min ⁻¹ (ISO 9249: with fan)		
	53.7 kW/2,100 min ⁻¹ (ISO 14396: without fan)		
Max. torque	289 N.m/1,365 min ⁻¹ (ISO 9249: with fan)		
	296 N.m/1,365 min ⁻¹ (ISO 14396: without fan)		

😵 Hydraulic system

Pump			
Туре	Variable displacement piston pumps + One gear pump		
Max. discharge flow	2 x 72.5 L/min, 1 x 19 L/min		
	Extra gear pump 1 x 48 L/min		
Relief valve setting			
Boom, arm and bucket	bucket 29.4 Mpa {300 kgf/cm ² }		
Travel circuit	29.4 Mpa {300 kgf/cm ² }		
Swing circuit	24.5 Mpa {250 kgf/cm ² }		
Control circuit	5.0 Mpa {50 kgf/cm ² }		
Pilot control pump	Gear type		
Main control valves	13-spool		
Oil cooler	Air cooled type		

Swing system

Swing motor	One fixed displacement piston motor		
Brake	Hydraulic; locking automatically when the swing control lever is in the neutral position		
Parking brake	Wet multiple plate		
Swing speed	11.5 min ⁻¹		
Tail swing radius	1,740 mm		
Swing torque	17 kN.m		



Travel motors	Variable displacement piston, two-speed motors	
Travel brakes	Hydraulic brake	
Parking brakes	Wet multiple plate	
Travel shoes	39 each side	
Travel speed (2nd/1st)	5.0/2.7 km/h	
Drawbar pulling force	76 kN (ISO 7464)	
Gradeability	58% {30°}	

🔁 Cab & control

Cab

All-weather, sound-suppressed steel cab mounted on the silicon-sealed viscous mounts and equipped with a heavy, insulated floor mat

Control
Two hand levers and two foot pedals for travel
Two hand levers for excavating and swing
Electric rotary-type engine throttle

Boom, arm & bucket

Boom cylinder 110 mm x 916 mm	
Boom cylinder	110 11111 X 916 11111
Arm cylinder	95 mm x 839 mm
Bucket cylinder	85 mm x 762 mm
Boom swing cylinder	105mm X 586mm

🗾 Dozer blade

Dozer cylinder	145 mm x 189 mm
Dimension	2,300 mm {for 450 mm shoe} (width) x 455 mm (height)*
Working range	500 mm (up) x 500 mm (down)

*Dozer width is changed according to the shoe width difference.

Refilling capacities & lubrications

Fuel tank	120 L
Cooling system	12.8 L
Engine oil	11.8 L
Travel reduction gear	2 x 1.3 L
Swing reduction gear	1.5 L
Hydraulic oil tank	44 L tank oil level
	89 L hydraulic system

Attachments

Backhoe bucket and combination

Use		Backhoe bucket		
Bucket capacity	ISO heaped	m³	0.28	0.22
	Struck	m³	0.21	0.18
Opening width	With side cutter	mm	750	640
	Without side cutter	mm	680	570
No. of teeth		4	4	
Bucket weight kg		210	200	
Combination	1.87 m arm		0	0
	2.13 m arm		0	0

◎ Standard ○ Recommended



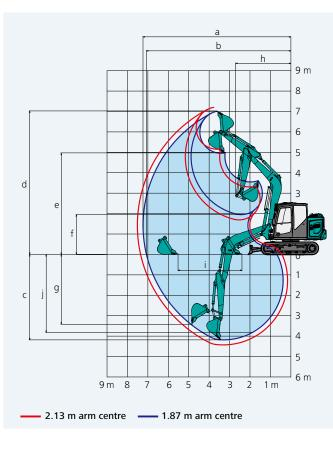
SK100MSR-7

Working ranges

		Unit: m
Boom	3.50 m	
Arm	1.87 m	2.13 m
a-Max. digging reach	7.24	7.50
b-Max. digging reach at ground level	7.07	7.34
c-Max. digging depth	4.18	4.44
d-Max. digging height	7.01	7.23
e-Max. dumping clearance	4.98	5.18
f- Min. dumping clearance	1.95	1.70
g-Max. vertical wall digging depth	3.42	3.75
h-Min. swing radius	2.73	2.80
i- Horizontal digging stroke at ground level	3.11	3.51
j- Digging depth for 2.4 m (8') flat bottom	3.82	4.12
Bucket capacity ISO heaped m ³	0.28	0.22

Digging force (ISO 6015)

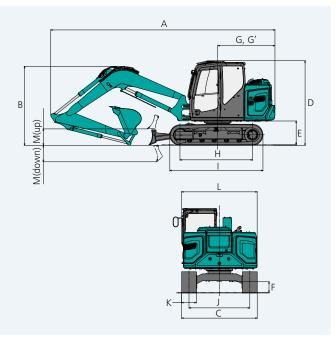
Digging force (Iso 6015) Unit							
Arm length	1.87 m	2.13 m					
Bucket digging force	60.3						
Arm crowding force	37.1	33.6					

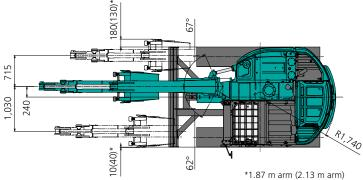


Unit: m Dimensions

	Dimensions	Unit: mm					
Bo	oom	3.50 m					
Ar	m length	1.87 m	2.13 m				
А	Overall length	6,820	6,840				
В	Overall height (to top of boom)	2,400 2,550					
С	Overall width	2,3	00				
D	Overall height (to top of cab)	2,570					
Е	Ground clearance of rear end*	720					
F	Ground clearance*	320					
G	Tail swing radius	1,740					
G'	Distance from centre of swing to rear end	ar end 1,740					
Н	Tumbler distance	2,210					
Т	Overall length of crawler	2,830					
J	Track gauge	1,850					
К	Shoe width	450					
L	Overall width of upper structure	2,300					
М	Dozer blade (up / down)	500/500					

*Without including height of shoe lug



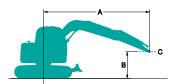


Operating weight & ground pressure

In standard trim, with standard boom, 1.87 m arm, and 0.28 m³ ISO heaped bucket

Shaped		Triple grouser shoes (even height)				
Shoe width	mm	450				
Overall width of crawler	mm	2,300				
Ground pressure	kPa	42				
Operating weight	kg	9,280				

Lift capacities



Rating over front

A: Reach from swing centreline to arm top B: Arm top height above/below ground C: Lift point Bucket: Without bucket

Relief valve setting: 29.4 MPa {300 kgf/cm²}

SK100MS	R	Arm: 1.87 m Bucket: Without counterweight: 1,050 kg + 300 kg Shoe: 450 mm Dozer: Blade up										
A		1.5 m		3.0 m		4.5 m		6.0 m		At max. reach		
		ł	—	ł	—	L	—	L	—	L	—	Radius
6.0 m	kg									*1,830	*1,830	3.44 m
4.5 m	kg					*2,040	1,950			*1,420	*1,420	5.19 m
3.0 m	kg			*3,280	*3,280	2,170	1,880			*1,380	1,210	5.95 m
1.5 m	kg					2,040	1,750	1,340	1,170	1,280	1,110	6.19 m
G.L.	kg			3,590	2,960	1,950	1,670			1,320	1,140	5.99 m
-1.5 m	kg	*3,950	*3,950	3,620	2,980	1,940	1,660			1,570	1,350	5.27 m
-3.0 m	kg			*2,300	*2,300					*1,760	*1,760	3.64 m

SK100N	ISR	Arm: 2.13 m Bucket: Without counterweight: 1,050 kg + 300 kg Shoe: 450 mm Dozer: Blade up										
А		1.5 m		3.0 m		4.5 m		6.0 m		At max. reach		
		L	—	ł		L	— —	F	#	L	—	Radius
6.0 m	kg									*1,460	*1,460	3.97 m
4.5 m	kg					*1,860	*1,860			*1,170	*1,170	5.51 m
3.0 m	kg					*2,180	1,890	1,380	1,200	*1,130	1,130	6.23 m
1.5 m	kg					2,040	1,760	1,340	1,160	1,190	1,030	6.46 m
G.L.	kg			3,570	2,930	1,940	1,660	1,300	1,120	1,220	1,060	6.26 m
-1.5 m	kg	*3,420	*3,420	3,580	2,940	1,910	1,630			1,430	1,230	5.58 m
-3.0 m	kg			*2,870	*2,870					*1,810	*1,810	4.13 m

Note:

1. Do not attempt to lift or hold any load that is greater than these lift capacities at their specified lift point radius and heights. Weight of all accessories must be deducted from the above lift capacities.

2. Lift capacities are based on machine standing on level, firm, and uniform ground. User must make allowance for job conditions such as soft or uneven ground, out of level conditions, side loads, sudden stopping of loads, hazardous conditions, experience of personnel, etc.

3. Arm top defined as lift point.

4. The above lift capacities are in compliance with ISO 10567. They do not exceed 87% of hydraulic lift capacity or 75% of tipping load. Lift capacities marked with an asterisk (*) are limited by hydraulic capacity rather than tipping load.

5. Operator should be fully acquainted with the Operator's and Maintenance Instructions before operating this machine. Rules for safe operation of equipment should be adhered to at all times.

6. Lift capacities apply to only machine as originally manufactured and normally equipped by KOBELCO CONSTRUCTION MACHINERY CO., LTD.



STANDARD EQUIPMENT

ENGINE

- YANMAR 4TNV98CT, Diesel engine with turbocharger and intercooler, Tier IV certified
- Auto Idle Stop
- Automatic engine deceleration
- Batteries (2 x 12 V 64 Ah)
- Starting motor (24 V 3.5 kW), alternator (24V 1.44kW)
- Engine oil pan drain cock
- Double element air cleaner

CONTROL

- Working mode selector (H-mode, S-mode and ECO-mode)
- N&B piping + safety valve (boom & arm cylinder)
- Extra piping (proportional hand controlled)
- Quick Hitch piping

SWING SYSTEM & TRAVEL SYSTEM

- Swing rebound prevention system
- Straight propel system
- Two-speed travel with automatic shift down
- Sealed & lubricated track links
- 450 mm steel shoes
- Grease-type track adjusters
- Automatic swing brake
- Dozer Blade
- Lower under cover (9 mm)

MIRRORS, LIGHTS & CAMERAS

- Rear view mirror
- Three front working lights (LED)
- Eagle-eye view camera (Rear, Right, Left)

OPTIONAL EQUIPMENT

- Various optional arms
- Front-guard protective structure (may interfere with bucket action)
- Cab top work LED lights (two lights)
- Mechanical suspension seat

- Rain visor (may interfere with bucket action)
- Additional track guide
- Multi control valve
- Front roll screen

Note: Standard and optional equipment may vary. Consult your KOBELCO dealer for specifics.

CAB & CONTROL

- Two control levers, pilot-operated
- Horn, electric
- Integrated left-right slide-type control box
- LED door light (interior)
- Coat hook
- Large cup holder
- Detachable two-piece floor mat
- GRAMMER* air suspension seat with heater
- Retractable seatbelt
- Headrest
- Handrails
- Intermittent windshield wiper with double-spray washer
- Skylight
- Openable top guard (ISO 10262: 1998)
- Tinted safety glass
- Pull-type front window and removable lower front window
- Easy-to-read 10-inch LCD SCREEN multi-display monitor
- Automatic air conditioner
- Emergency escape hammer
- Radio (AUX & Bluetooth[®])
- 12 V converter
- Hands-free telephone
- USB port



Bluetooth[®] is a registered trademark of the Bluetooth SIG Inc. *GRAMMER is trademark of GRAMMER AG. registered in Germany and other countries. Note: This catalogue may contain attachments and optional equipment that are not available in your area. And it may contain photographs of machines with specifications that differ from those of machines sold in your areas. Please consult your nearest KOBELCO distributor for those items you require. Due to our policy of continuous product improvements all designs and specifications are subject to change without advance notice. Copyright by **KOBELCO CONSTRUCTION MACHINERY CO., LTD.** No part of this catalogue may be reproduced in any manner without notice.

KOBELCO CONSTRUCTION MACHINERY CO., LTD.

5-15, Kitashinagawa 5-chome, Shinagawa-ku, Tokyo 141-8626 JAPAN Tel: +81 (0) 3-5789-2146 Fax: +81 (0) 3-5789-2135 www.kobelcocm-global.com

Enquiries To:	